Special Education Data Collection in 2008-09 School Year

April 2009
Inni Barone
Strategic Evaluation Data Collection, Analysis and Reporting
(SEDCAR)

Table of Contents

Topic	Slide Number
 Resources for Assistance 	3
 Overview 	4 - 7
 Technical Assistance Notes 	8-13
 Special Education Data 	14
Part 1 (VR 1- 9) October Snapshot	15-35
Part 2 End of Year (VR 10) Ending Enrollment, Disability and Program Services	36-51
Part 3 End of Year (VR 11 – 15) – Sp. Ed. Preschool Services Sna – Preschool Outcomes – Special Education Events	52-80 apshot
Common Issues or Problems	81-82
 Calendar of Due Dates 	83-84

Resources for Assistance

Learn the business rules of what, when and how

 Regional Information Center (RIC) - Contact Information in Appendix 21 of SIRS Manual.

The SEDCAR homepage http://www.vesid.nysed.gov/sedcar/

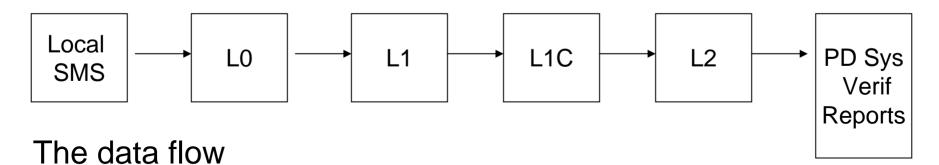
- Link to 2008-09 SIRS Manual at http://www.emsc.nysed.gov/irts/SIRS/home.shtml
- Link to Special Education State Performance Plan (SPP) and Annual Performance Report (APR)
- Calendar of when Verification Reports must be certified
- Schedules for submission and re-submission of SPP Indicator data
- Other References
- Memos

Special Education State Performance Plan and Annual Performance Reports http://www.vesid.nysed.gov/specialed/spp/home.html

Special Education School District Data Profiles are posted at http://eservices.nysed.gov/sepubrep/

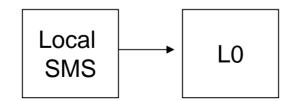
Call or e-mail SEDCAR : <u>Vesidcar@mail.nysed.gov</u> (518) 486-4678

Overview of Data Collection



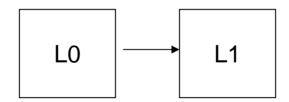
- Local Student Management Systems accurate data
- L0: enter data into repository through RIC interface
- L1: repository data maintained at RIC or large city
- L1C: local repository data ready for migration to State repository
- L2: Statewide data repository
- PD System displays data in verification reports

Local Student Management Systems to Level 0



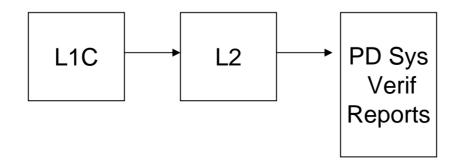
- Continuous, on-going collaboration between general education CIO and special education staff.
 - In which SMS are required data elements maintained (special education and/or in general education)?
 - Who is responsible for maintaining accuracy of each data element?
 - Training for all levels of local student management system staff.
 - Continuous updating of student records (start early)

Level 0 to Level 1



- Request training through your RIC
 - Understand all processes, procedures and timelines
 - Correct identified errors in a timely manner
- In order for data to be complete, each student must have:
 - Local and State student ID
 - School enrollment type and dates
 - Building of enrollment (valid location code)
 - Student demographic data
 - Programs Fact (program services) data

Level 1C to L2 to PD Data System Verification Reports



- RICs provide dates by when data must be in L1
- Migrated on Fridays
- VR Reports refreshed in the PD Data System on Wednesdays
 - Included and Excluded Reports
 - Certification of VR 1-6,8 all together (7 & 9 Provider Reports)
 - Certification of VR 10 15 individually

Technical Assistance Notes

Enrollments:

- Preschool children who are not enrolled referrals to CPSE require an enrollment record (code 4034 ending with code 140).
- Preschool children who enroll for special education services require another enrollment record (code 0011 or 5905).
- If a child is already enrolled in a Pre-K program (with enrollment code 0011) and is referred for special education eligibility determination, another enrollment record under code 4034 is **not** required. If this student begins to receive preschool special education services a disability program service record is required.
- There is a new code to end enrollment of "CSE responsibility only" students if it is the most appropriate reason for ending enrollment – code "8305".

Demographics:

 Data elements must be accurate (e.g., gender, DOB, Primary Ethnic Code, credential type, etc.)

Programs Fact (program services) records:

- Records must be accurate and provided with beginning and ending dates that have an appropriate overlap with enrollment beginning and ending dates and with Special Education Snapshot time periods.
- There must be two separate disability program service records with accurate beginning and ending dates for students who receive preschool special education services and continue to receive special education services as school age students in the same school year.

Building of Enrollment (Location Code):

- This code identifies the building in which a school age student is enrolled or for a preschool student with a disability who is not enrolled in a Pre-K program it identifies the coordinating preschool special education service provider.
- The Department uses this code to aggregate the number of schoolage students with disabilities enrolled in BOCES, Charter Schools, approved private schools for students with disabilities and in Statesupported schools or other programs.

- Selecting Building of Enrollment (Location Codes) for preschool students with disabilities (in order):
 - If student is participating in a <u>Pre-k or UPK program</u>, building of enrollment code is BEDS code of district building or BOCES in which Pre-K or UPK program is provided. If not a district or BOCES building, use district code ending with "0666".
 - If student is <u>not</u> in <u>Pre-K or UPK program</u>, building of enrollment code is the BEDS code of the "coordinating service provider" or sole preschool special education service provider. (Use BEDS code of an APPROVED preschool special education service provider.)
 - If <u>no approved preschool special education service provider is involved</u>, and the county is providing special education service by contracting with an independent service provider (not an approved special education service provider), use BEDS code of the county.

- Selecting Building of Enrollment (Location Code) for school age students with disabilities:
 - For students with disabilities in BOCES programs, use the generic 12 digit BOCES code that ends with "900000000".
 - For parentally placed students with disabilities in nonpublic schools use the nonpublic school code. If the school does not have a BEDS code, district applies to request a program code by writing to SEDREF@mail.nysed.gov. Do this as early as possible.
- Building of enrollment codes for all approved preschool and school age special education programs for students with disabilities are posted at:

http://www.emsc.nysed.gov/irts/SIRS/documentation/location-codes.shtml and: http://www.vesid.nysed.gov/sedcar/locationcodes.html.

Differentiating Accountability Responsibility from CSE Responsibility

- students enrolled by parents in charter schools are the CSE responsibility of districts of residence;
- students enrolled by parents in a different district from the one in which they reside are the CSE responsibility of districts of residence;
- students enrolled by parents in nonpublic elementary and secondary schools located in the school district are the responsibility of the district of location.
- parentally placed preschool children with disabilities in Pre-K programs in districts other than their own district of residence are the CPSE responsibility of districts of residence.
 - •Accountability responsibility (schools where students are enrolled) submit:
 - Enrollment code 0011 (or 5544, 5654, 7000, 7011)
 - These schools will also submit demographic and all appropriate program services records.

• Districts with CSE responsibility submit:

- Enrollment records with code 5905 if students are evaluated for special education eligibility or if students are provided special education services (all students with disabilities in nonpublic schools).
- Only districts with CSE responsibility submit Special Education Snapshot and Special Education Events records.

- Enrollment Code 5905: School districts of residence have CSE responsibility for the following students. Report enrollment code 5905 if students are referred for special education eligibility determination or receive special education services according to State standards:
 - students who are home-schooled by parent choice;
 - kindergarten age students who are not enrolled in any kindergarten programs but are receiving special education services as school age students.
 - students placed by the courts or social service agencies in out-of-State facilities and who resided in the district at the time of placement.

Reporting Special Education Data

Special Education Data for the 2008-09 School Year are Collected in Three Parts:

- 1. October 1, 2008 Special Education Snapshot
 - Displayed and certified in VR1-6, 8 Reports
- 2. End-of-Year Reasons for Ending Enrollment, Reasons for Ending Disability, Credential Type and Post Graduate Plans (these data are collected for ALL students)
 - Displayed and certified in VR10 Report
- 3. End-of-Year Special Education Snapshot (Preschool Services), Preschool Outcomes and Special Education Events data
 - Displayed and certified in VR11-VR15 Reports

Part 1: October 1, 2008 Special Education Snapshot

- Reported by all public school districts, Special Act Schools, child care institutions with affiliated schools that provide educational services pursuant to Article 81, State agencies and State-operated schools.
- Data are **reported for** all preschool and school age students with disabilities for whom the district or educational agency has CPSE and CSE responsibility.
- Special Act Schools and Article 81 Schools report on behalf of only court placed students (not district placements).
- **Six data elements are reported** using the Special Education Snapshot template as of October 1, 2008.
- These data are verified by reviewing the lists of included and excluded students in the VR1-VR6 and VR8 reports at http://pd.nysed.gov. Certifying any one of these VR reports, certifies all of them.
- Once data are certified, there are no more refreshes from the L2 warehouse.
 The data contained in certified reports is the Department's official record of school district or educational agency's data.

15

1. Primary Service Code- for preschool students with disabilities only. This data element <u>is required</u> with the October 1, 2008 special education snapshot <u>and</u> end-of-year special education snapshot.

	·
SVC01	Related services only
SVC02	Special Education Itinerant Teacher (SEIT) only
SVC03	Related Services and Special Education Itinerant Teacher (SEIT)
SVC04	Half-day (2.5 hours or less) Special Class program in integrated setting
SVC05	Half-day (2.5 hours or less) Special Class program in segregated setting
SVC06	Full-day (more than 2.5 hours, up to 3 hours) Special Class program in integrated setting
SVC07	Full-day (more than 2.5 hours, up to 3 hours) Special Class program in segregated setting
SVC08	Full-day (more than 3 hours, up to 4 hours) Special Class program in integrated setting
SVC09	Full-day (more than 3 hours, up to 4 hours) Special Class program in segregated setting
SVC10	Full-day (more than 4 hours) Special Class program in integrated setting
SVC11	Full-day (more than 4 hours) Special Class program in segregated setting
SVC12	Residential program

- 2. Primary Service Provider: for preschool students with disabilities who receive services from more than one service provider. CPSE designates a "coordinating service provider". This is the institution code for the coordinating service provider. This data element is required with the October 1 special education snapshot and end-of-year special education snapshot. If the student receives special education services from only one service provider, use the code of that service provider.
- **3. Primary Placement Type:** use for school age students with disabilities only. Indicates the type of placement (<u>residential or day or court</u>). This data element is required with the October 1 special education snapshot.

PLC01	Court or State agency placement (Article 81)
PLC02	Residential placement (Article 89)
PLC03	Non residential placement (Article 89)

4. Primary Setting Code (Least Restrictive Environment Code): for preschool and school age students with disabilities This data element <u>is required</u> with the October 1 special education snapshot.

Preschool Settings (LRE Codes)							
PS01	In regular Early Childhood program at least 80% of the time						
PS02	In regular Early Childhood program 40% to 79% of the time						
PS03	In regular Early Childhood program less that 40% of the time						
PS04	Separate Classroom						
PS05	Separate School						
PS06	Residential Facility						
PS07	Home						
PS08	Service Provider Location						

 See Appendix 15 of 2008-09 SIRS Manual for definitions and guidance on selecting an appropriate least restrictive environment code for each student.

4. Primary Setting Code (Least Restrictive Environment Code): Continued

School	Age Settings (LRE Codes)
SA01	Inside the regular classroom 80 percent or more of the day
SA02	Inside the regular classroom 40% to 79% of the day
SA03	Inside the regular classroom less than 40% of the day
SA04	Separate School
SA05	Hospital In Patient
SA06	Home Instruction – Placed on Home Instruction by the CSE
SA07	Incarcerated
SA08	Parentally placed in a nonpublic school located in this district and receiving special education services
SA09	Parentally placed in a nonpublic school located in this district and not receiving publicly funded special education services.
SA10	Home Schooled at parent's choice

 See Appendix 15 of 2008-09 SIRS Manual for definitions and guidance on selecting an appropriate least restrictive environment code for each student.

5. Snapshot Dates:

- •October 1, 2008 (2008-10-01) or
- •End-Of-Year (2008-07-01)

6. School Aged Indicator:

•Y for school age student, otherwise N.

This data element <u>is required</u> with the October 1 special education snapshot.

VR 1: Preschool Child Count Report by Race/Ethnicity Preschool Children Receiving Special Education Services as of October 1, 2008

Preschool Students with Disabilities Receiving Special Education Services on October 1, 2008 (Age is as of October 1, 2008)	American Indian/Alaska Native	Asian/Pacific Islander	Black (not of Hispanic origin)	Hispanic or Latino	White (not of Hispanic origin)	Multi-Racial (not of Hispanic origin)	Total of Race
Age 3							
Age 4							
Total							

VR 4: Preschool LRE Setting Report

E	ducational Enviro	nment	Age 3	Age 4	By Gender	By Race/Et hnicity	Subset- Related Services Only
		In the Regular Early Childhood Program at Least 80% of Time.					
Students Attend Regular Early Childhood	ding	In the Regular Early Childhood Program 40% to79% of Time					
		In the Regular Early Childhood Program Less than 40% of Time					
Students Not	Attending a	Separate Class					
Attending	Special Education	Separate School					
a Regular	Program	Residential Facility					
Early	Not Attending a	Home					
Childhood Program	Special Education Program	Service Provider Location					
Total	•	•					20

VR 6: District Report of Preschool Children by Primary Service Provider

Primary Service Provider BEDS Code and Name	Number of Students Provided Preschool Special Education by Type of Service					
	Related Services Only All Other Preschool Services		Total			
1						
2						
3						
4						
5						

VR 7: Provider Report of Preschool students Receiving Special Education Services as of October 1, 2008 as Reported By School Districts

Primar	y Service Provider:

Disti Chile	OS Code and Name of School rict Reporting Preschool dren with	Number of Students Provided Preschool Special Education by Type of Service					
		Related Services Only	All Other Preschool Services	Total			
1							
2							
3							
4							
5							

Approved special education service providers are asked to contact the 2 School district if their record is not consistent with school district's report

Preschool Students with Disabilities Receiving Special Education Programs and Services as of October 1, 2008 (VR Reports 1, 4, 6, 7)

Students are "included" in the reports if:

- Enrollment records with codes "0011" or "5905"; and
- Enrollment beginning date on or before snapshot date and no ending date or an ending date after the snapshot date; and
- Building of Enrollment code is a valid code in SEDREF; and
- Student's age is 3 or 4 on October 1, 2008; and
- A disability *Programs Fact* record with code 5786 (preschool student with a disability) active on October 1, 2008; **and**
- A Special Education Snapshot record with all of the following data elements:
 - Primary Service Code (from Appendix 14 of the SIRS Manual)
 - Primary Service Provider
 - Snapshot Date of October 1, 2008
 - Least Restrictive Environment Code for preschool setting (from Appendix 15 of SIRS Manual.

Preschool Students with Disabilities Receiving Special Education Programs and Services as of October 1, 2008 (VR Reports 1, 4, 6, 7) Continued

- Reasons why students appear on the list of excluded students for these reports:
 - Active enrollment and disability Programs Fact record for preschool child –
 No Special Education Snapshot record.
 - Active enrollment record for child of preschool age- Special Education Snapshot record exists - No disability Programs Fact record.
 - Special Education Snapshot record exists No active enrollment record.
 - Preschool student with a disability younger than Age 3 on October 1, 2008.
 - Preschool student with a disability older than Age 4 on October 1, 2008

School districts must determine if students are legitimately excluded or if they are excluded because of incorrect or incomplete data.

VR 2: School Age Child Count by Age and Disability

Disability									А	ge as	of O	ctobe	er 1, 2	2008						
		4	5	6	7	8	9	10	11	12	13	14	15	16	17	18	19	20	21	total
1	Autism																			
2	Emotional Disturbance																			
3	Learning Disability																			
4	Mentally Retardation																			
5	Deafness																			
6	Hearing Impairment																			
7	Speech or Language Impairment																			
8	Visual Impairment																			
9	Orthopedic Impairment																			
10	Other Health Impairment																			
11	Multiple Disability																			
12	Deaf- Blindness																			
13	Traumatic Brain Injury																			
14	Total																			

VR 3: School Age Students by Disability and Race/Ethnicity

School age students ages 4-21

		American Indian / Alaska Native	Asian / Pacific Islander	Black (not of Hispanic origin)	Hispanic or Latino	White (not of Hispanic origin)	Multi- Racial (not of Hispanic origin)	Total of Race
1	Autism							
2	Emotional Disturbance							
3	Learning Disability							
4	Mentally Retardation							
5	Deafness							
6	Hearing Impairment							
7	Speech or Language Impairment							
8	Visual Impairment							
9	Orthopedic Impairment							
10	Other Health Impairment							
11	Multiple Disability							
12	Deaf- Blindness							
13	Traumatic Brain Injury							
14	Total							

VR 5: School Age Child Count by Least Restrictive Environment Setting Tables 1, 2 and 3 are Prepared for Each Disability

Table 1: In regular school programs in buildings attended by disabled and non-disabled students								
Time Inside Regular Classroom Age Group								
		4-5	6-11	12-13	14-17	18-21	Total	
1	80% or more							
2	40% to 79%		There					
3	Less than 40%		These data are also displayed by Race/Ethnicity, Gender and LEP Status					
4	Total							

VR 5: School Age Child Count by Least Restrictive Environment Setting Tables 1, 2 and 3 are Prepared for Each Disability

Table 2: In Separate Settings.									
Type of Setting		Age Group							
		4-5	6-11	12-13	14-17	18-21	Total		
1	Separate School								
2	Residential Facility								
3	Hospital (In-patient)		These d						
4	Home Placement by CSE		Race/Et						
5	Total								

VR 5: School Age Child Count by Least Restrictive Environment Setting Tables 1, 2 and 3 are Prepared for Each Disability

	Table 3: In Other Specific Settings.									
Type of Setting		Age Group								
		4-5	6-11	12-13	14-17	18-21	Total			
1	Incarcerated									
2	Home Schooled by Parental Choice									
3	Parentally Placed in Nonpublic School-Receiving Special Education Services		These by Rad							
4	Parentally Placed in Nonpublic School-Not Receiving Special Education Services									
5	Total									

VR 8: District Report of School Age Students by Building Where Enrolled Tables 1, 2 and 3 are Prepared for Each Building*

Table 1: In regular school programs in buildings attended by disabled and non-disabled students									
		Age Group							
Time Inside Regular Classroom		4-5	6-11	12-13	14-17	18-21	Total		
1	80% or more								
2	40% to 79%		These data are also displayed by						
3	Less than 40%		Race/E	thnicity, C					
4	Total								

^{*}Tables 2 and 3 are not included in this presentation.

VR 9: Provider Report of School Age Students Receiving Special Education Services as Reported by School Districts with CSE Responsibility Tables 1, 2 and 3 are Prepared for Each Provider*

CSE of Responsibility: Total, 1, 2, 3, etc.

Approved special education service providers, Charter Schools and State-supported schools are asked to contact the School district if their record is not consistent with school district's report

	Table 1: In regular school programs in buildings attended by disabled								
and non-disabled students									
Time Inside Regular Classroom Age Group									
		4-5	6-11	12-13	14-17	18-21	Total		
1	80% or more								
2	40% to 79%		These data are also displayed by Race/Ethnicity, Gender and LEP Status						
3	Less than 40%								
4	Total								

^{*}Tables 2 and 3 are not included in this presentation.

School-Age Students with Disabilities Receiving Special Education Programs and Services as of October 1, 2008* VR Reports 2, 3, 5, 8, 9

- Students are "included" in the reports if:
 - Enrollment records with codes "0011" or "5905", "5544", "5654", "7000", "7011; and
 - Enrollment beginning date on or before snapshot date and no ending date or an ending date after the snapshot date; **and**
 - Building of Enrollment code is a valid code in SEDREF; and
 - Student's date of birth is between 09/01/1987 and 12/31/2003; and
 - A disability *Programs Fact* record with a school-age disability code that is active on October 1, 2008; **and**
 - A Special Education Snapshot record with all of the following data elements:
 - Snapshot Date of October 1, 2008
 - Primary Placement Code
 - Least Restrictive Environment Code for school-age setting from Appendix 15 of SIRS Manual.

[•]Parentally placed students with disabilities in nonpublic schools are reported even if they are not receiving special education services on October 1, 2008.

School-Age Students with Disabilities Receiving Special Education Programs and Services as of October 1, 2008 VR Reports 2, 3, 5, 8, 9

- Reasons why students appear on the list of excluded students for these reports:
 - Active enrollment and disability Programs Fact records No Special Education Snapshot record (School Age).
 - Active enrollment record Special Education Snapshot record exists No disability Programs Fact record.
 - Special Education Snapshot record exists No active enrollment record.
 - School age student Age 3 or younger (age as of on October 1, 2008).
 - School age student Age 22 (age as of October 1, 2008).

School districts must determine if students are legitimately excluded or if they are excluded because of incorrect or incomplete data.

Part 2: End-of-Year Data - Reasons for Ending Enrollment; Reasons for Ending Disability; Credential Type; and Post Graduate Plans (VR10 Report)

- Data are **reported by** all public school districts, Special Act Schools, child care institutions with affiliated schools that provide educational services pursuant to Article 81, State agencies, State-operated schools, and Charter Schools.
- **Declassification data** are displayed in the VR10 report for all preschool students for whom the school district has CPSE responsibility.
- Data are displayed in the VR10 report for all school age students for whom the school
 district or educational agency has accountability responsibility. It is appropriate for
 districts with CSE responsibility only to report reasons for ending enrollment and
 reasons for ending disability.
- Special Act Schools and Article 81 Schools report data on behalf of **only court placed students** (not district placed students).
- School Enrollment, Student Demographic, and Programs Fact templates are used to report these data.
- **Verification of these data** is done by reviewing the lists of included and excluded students in the VR10 report at http://pd.nysed.gov.

Appendix 8 of SIRS Manual –Reasons for Ending Enrollment Codes (*shaded - appropriate codes for preschool children)

	(*shaded - appropriate codes for preschool children)
Code	Reason
High Sc	nool Graduates
799	Graduated (earned a Regents or local diploma) Credential Type Description must be provided as a data element in the Student Lite template.
High Sc	nool Completers
085	Earned an IEP diploma
629	Previously earned an IEP diploma
GED	
816	Earned a High School Equivalency Diploma (GED)
Transfer	to Other Schools
153*	Transferred to another school in this district or to an out-of-district placement
170*	Transferred to another NYS public school outside this district with documentation. <i>Note:</i> documentation of transfer is not required for preschool students with disabilities
204*	Transferred to a NYS nonpublic school with documentation
221*	Transferred to a school outside NYS with documentation. Note: documentation of transfer is not required for preschool students with disabilities.
238*	Transferred to homebound instruction provided by this district
255	Transferred to home-schooling by parent or guardian
272	Transferred to postsecondary school prior to earning a diploma

Leaving a NYC community district under NCL B- a victim of a serious violent incident

37

Leaving a school under NCLB-a victim of a serious violent incident

5927

5938

Appendix 8 – Reasons for Ending Enrollment Codes - Continued (*shaded - appropriate codes for preschool children)

Code	Reason
Dropouts	
136	Reached maximum legal age and has not earned a diploma or certificate
340	Left school: first-time dropout
391	Long-term absence (20 consecutive unexcused days)
408	Permanent expulsion (student must be over compulsory attendance age)
425*	Left school, no documentation of transfer (Note: use this code for students who are not yet of compulsory school age and who are withdrawn by their parents. These students will not be considered dropouts)
306	Transferred to other high school equivalency (GED) preparation program
357	Left school: previously counted as a dropout
Other cir	cumstances for ending enrollment
140*	Preschool special education status determined or determination process ended for any reason
289	Transferred to an AHSEP or HSEP program
323	Transferred outside district by court order
442*	Left the U.S.
459*	Deceased
782*	Entry into a different grade in the same building
8228	End "Walk-In" enrollment
8305	End CSE responsibility 38

Reasons for Ending Disability

School districts, Article 81 Schools, State agencies and NYS School for the Deaf and NYS School for the Blind report reasons for ending disability for all preschool and school age students with disabilities for whom they have CPSE or CSE responsibility, regardless of where students are enrolled.

Declassification- Use reason for ending disability code 901:

- Preschool students with disabilities who are declassified by the CPSE.
- Preschool students with disabilities who are found NOT eligible for school-age special education services.
- Preschool students with disabilities who enter school age program without a disability.
- School age students with disabilities who are declassified.
- Preschool or school age students with disabilities for whom parents revoke consent in writing for special education services.

Change of disability- Use reason for ending disability code 912:

- Preschool students with disabilities who upon reaching school-age are classified as school age students with disabilities.
- School age students with disabilities whose disabilities are changed by the CSE.

Credential Type*(Student Lite Template)

Description	Code
Regents with Honors post July 1 2001	762
Regents with Honors & CTE post July 1 2001	813
Regents post July 1 2001	779
Regents with CTE post July 1 2001	796
Local Diploma	068
Local Diploma with Career Ed	612
Regents Diploma with Adv Designation	680
Regents Diploma with Adv Des & Career Ed	697
Regents Diploma with Adv Des & Honors	714
Regents Diploma with AD &Honors & Career Ed	731
GED	738
IEP Diploma	085

^{*}These codes are found in Chapter 11 or 2008-09 SIRS Manual.

Post Graduate Plan*

(Postgraduate Plan Description – data element in Student Lite

Template)

Description	Code
4-year college in NYS	1
2-year college in NYS	2
Other postsecondary school in NYS	3
4-year college outside NYS	4
2-year college outside NYS	5
Other postsecondary school outside NYS	6
Seek employment	7
Enlist in the military	8
Other plan	9
Adult Services (students with disabilities only)	10
Unknown	11

^{*}These codes are found in Chapter 11 or 2008-09 SIRS Manual.

Criteria for Students to be Included in the VR10 Report (District Report of Students with Disabilities Exiting Special Education)

All Sections:

- Enrollment record between July 1, 2008 and June 30, 2009 with reason for beginning enrollment code 0011 or 5544 or 5654 or 7000 or, 7011; and
- Building of Enrollment code is a valid code in SEDREF.

Section A, Columns A & B

- Disability program service record with code = 5786; and
- Reason for ending disability program service record with code = 901; and
- Age as of October 1, 2008 = 2 or 3 or 4 or 5.

Section A, Columns C & D

- Disability program service record with code = 0352 or 0363 or 0385 or 0396 or 0407 or 0418 or 0429 or 0440 or 0451 or 0462 or 0473 or 0484 or 0495; and
- Reason for ending disability program service record with code = 901; and
- Age as of October 1, 2008 = 4-13.

VR-10 Section A: Report of Students with Disabilities Exiting Special Education July 1, 2008 to June 30, 2009

Declassified Only

	Α	В	С	D
	Preschool	Preschool -	School-Age	School-Age
	Age 2 or 3 on	School	Ages 4-8	Ages 9-13
	October 1, 2008	Age Transition age 4 or 5 on October 1, 2008		
1. Autism				
2. Emotional Disturbance				
3. Learning Disability				
4. Mentally Retardation				
5. Deafness				
6. Hearing Impairment				
7. Speech or Language Impairment				
8. Visual Impairment				
9. Orthopedic Impairment				
10. Other Health Impairment				
11. Multiple Disability				
12. Deaf- Blindness				
13. Traumatic Brain Injury				43
14. Preschool Students				

Criteria for Students to be Included in the VR10 Report - Continued

Section B, Reports 1-15B

- Disability program service record with code = 0352 or 0363 or 0385 or 0396 or 0407 or 0418 or 0429 or 0440 or 0451 or 0462 or 0473 or 0484 or 0495; and
- Age as of October 1, 2008 = 14-21. (Students who are 21 years of age or older on September 1, 2008 are excluded from this report unless their enrollment ending date is on or before September 1, 2008.); and
- Row 1 Regents Diploma: Reason for ending enrollment code 799 and Credential Type description = 762 or 813 or 779 or 796 or 680 or 697 or 714 or 731.
- Row 2 Local Diploma: Reason for ending enrollment code 799 and Credential Type description = 068 or 612.
- Row 3 HSE Diploma: Reason for ending enrollment code 816.

VR-10 Section B: Report of Students with Disabilities Exiting Special Education July 1, 2008 to June 30, 2009 by Disability (Reports 1-14)

	Basis of Exit		Age as of October 1, 2008								
			15	16	17	18	19	20	21	Total	
1	Regents Diploma										
2	Local Diploma										
3	High School Equivalency Diploma (Also referred to as GED Diploma)										
4	Individualized Education Program Diploma										
5	Declassified and Returned to General Education										
6	Reached Maximum Age										
7	Died										
8	Moved, Known to be Continuing										
9	Dropped Out										
10	Total Lines 1-9									45	

Criteria for Students to be Included in the VR10 Report - Continued

- Section B, Reports 1-15B -continued
 - Row 4 IEP Diploma: Reason for ending enrollment code 085.
 - Row 5 Declassified: Reason for ending disability program service record with code = 901 (enrollment has not ended).
 - Row 6 Reached Maximum Age: Reason for ending enrollment code 136 (students reported with this code will be counted as "dropped out" in all federal and State reports).
 - Row 7 Died: Reason for ending enrollment code 459.
 - Row 8 Moved, Known to be Continuing: Reason for ending enrollment code 170 or 204 or 221 or 272 or 323 or 442.
 - Row 9 Dropped Out: Reason for ending enrollment code 340 or 391 or 408 or 425 or 306.
 - Report 15A report by Primary Ethnic Code;
 - Report 15B, Column A: Gender = Male; Column B: Gender = Female;
 Column D: LEP Programs Fact record with code = 0231;
 Column E: No LEP Programs Fact Record with code 0231

VR-10 Section B, Report 15A: Report of Students with Disabilities Exiting Special Education July 1, 2008 to June 30, 2009 by Race/Ethnicity

	Basis of Exit	American Indian/Alaska Native	Asian/Pacific Islander	Black (not of Hispanic origin)	Hispanic or Latino	White (not of Hispanic origin)	Multi-Racial (not of Hispanic origin)	Total of Race
1	Regents Diploma							
2	Local Diploma							
3	High School Equivalency Diploma (Also referred to as GED Diploma)							
4	Individualized Education Program Diploma							
5	Declassified and Returned to General Education							
6	Reached Maximum Age							
7	Died							
8	Moved, Known to be Continuing							
9	Dropped Out							
10	Total							

VR-10 Section B, Report 15B: Report of Students with Disabilities Exiting Special Education July 1, 2008 to June 30, 2009 by Gender and LEP Status

	Basis of Exit	Male	Female	Total by Gender	LEP- Yes	LEP- No	Total by LEP Status
1	Regents Diploma						
2	Local Diploma						
3	High School Equivalency Diploma (Also referred to as GED Diploma)						
4	Individualized Education Program Diploma						
5	Declassified and Returned to General Education						
6	Reached Maximum Age						
7	Died						
8	Moved, Known to be Continuing						
9	Dropped Out						
10	Total						

Criteria for Students to be Included in the VR10 Report Continued

- Notes: Students with multiple reasons for ending enrollment in the same school year will be included as follows:
 - A student will be reported according to the **last reason** for ending enrollment during the school year.
 - If a student was declassified and also has a reason for ending enrollment, the student will be included according to the reason for ending enrollment and not also as a declassified student.
 - If a student has a reason for ending enrollment, but returns to school in the same school year and has an EOY (end of year) reason for ending enrollment, the student is deemed to be still enrolled so is excluded from the report.

Section C

- Disability program service record with code = 0352 or 0363 or 0385 or 0396 or 0407 or 0418 or 0429 or 0440 or 0451 or 0462 or 0473 or 0484 or 0495; and
- Reason for ending enrollment record with code = 799 or 085 or 816;
 and
- Postgraduate Plan Description codes 1-11; and
- Age as of October 1, 2008 = 14-21.

VR-10 Section C: Report of Students with Disabilities Exiting Special Education July 1, 2008 to June 30, 2009 Postgraduate Plans

(Report for all High School Completers)

Basis of Exit	Numb	Number to Postsecondary Education							
	4-Year College	2-Year College	Other Post- Secondary School	Seek Employment*	Military Service	Adult Services	Other	Unknown	Total
Regents Diploma									
Local Diploma									
HSE Diploma (Also referred to as GED Diploma)									
IEP Diploma									
Total									

Reasons why Students with Disabilities are Excluded from the VR10 Report

(District Report of Students with Disabilities Exiting Special Education)

- Students with disabilities for whom the district does not have NCLB accountability responsibility indicated by Reason for Enrollment code other than 0011, 5544, 5654, 7000, 7011.
- Preschool students with disabilities younger than age 2 on child count date.
- School age students with disabilities reported as "reached maximum legal age" and younger than age 20 on child count date.

These students are NOT shown on the exclusion list but are excluded:

Students with disabilities younger than age 14 on child count date who are reported with reason for ending enrollment codes: 799, 816, 085,136, 459, 170, 204, 221, 272, 323, 442, 340, 391, 408, 425, 306.

School districts must determine if students are legitimately excluded or if they are excluded because of incorrect or incomplete data.

Part 3: End of the Year Data - Preschool Services (VR13 Report)

- Only public school districts report these data.
- Report on all children who receive preschool special education services at any time during the 2008-09 school year (July 1, 2008 to June 30, 2009)
 - This includes children who received special education services in July and August 2008 and then became school age in September 2008.
 - Include preschool children who began preschool special education services on or after the October 1, 2008 special education snapshot date.
- Enrollment, Demographic and Disability Program Service records are needed.
 - There must be some overlap between time period of enrollment record and beginning and ending dates for preschool disability program service record.
- Three data elements in the Special Education Snapshot template are required: Primary Service Code; Primary Service Provider; and Snapshot Date. The Snapshot Date is July 1, 2008 (first day of the 2008-09 school year)
- If the Primary Service changes during the year, report the child according to the last type of service during the school year.

VR-13 Report of Preschool Special Education Programs and Services Provided any Time During the 2008-09 School Year (July 1, 2008- June 30, 2009) Age is as of October 1, 2008

Program/Placement	Age 2	Age 3	Age 4	Age 5	Total Age 2-5
1. Related Services Only					
2. Special Education Itinerant Teacher (SEIT) Services Only					
3. Related Services and SEIT Services					
4. Half Day (2.5 hours or less) Special Class in Integrated Setting					
5. Half Day (2.5 hours or less) Special Class in Segregated Setting					
6. Full Day (more than 2.5 hours, up to 3 hours) Special Class Program in Integrated Setting					
7. Full Day (more than 2.5 hours, up to 3 hours) Special Class in Segregated Setting					
8. Full Day (more than 3 hours, up to 4 hours) Special Class in Integrated Setting					
9. Full Day (more than 3 hours, up to 4 hours) Special Class in Segregated Setting					
10. Full Day (more than 4 hours) Special Class in Integrated Setting					
11. Full Day (more than 4 hours) Special Class in Segregated Setting					
12. Residential Program					
13. Total					53

Criteria for Students to be Included in the VR13 Report (Report of Preschool Special Education Programs and Services)

- Enrollment record with reason for beginning enrollment code 0011 or 5905; and
- Building of Enrollment code is a valid code in SEDREF; and
- Age as of child count date is 2 or 3 or 4 or 5; and
- A disability Programs Fact record with code 5786 (preschool student with a disability); and
- Some overlap between enrollment time period and beginning and ending dates of preschool disability record; and
- A Special Education Snapshot record with all of the following data elements:
 - Primary Service Code (from Appendix 14 of the SIRS Manual)
 - Primary Service Provider (special education service provider or coordinating service provider)
 - Snapshot Date of July 1, 2008

Reasons why Students are Excluded from the VR13 Report

(Report of Preschool Special Education Programs and Services)

- Active enrollment and disability Programs Fact record (for preschool disability), no Special Education Snapshot record.
- Active enrollment record and Special Education Snapshot record exists for child aged 2, 3, 4 or 5 (age as of child count date), no preschool disability Programs Fact record with dates that overlap with the enrollment record.
- Preschool student with a disability younger than age 2 on child count date.
- Preschool student with a disability age 6 or older on child count date.

School districts must determine if students are legitimately excluded or if they are excluded because of incorrect or incomplete data.

Part 3: End of the Year Data - Preschool Outcomes (VR15 Report)

- To be reported by school districts assigned to report on State Performance Plan Indicator 7 for the 2008-09 school year.
- Special education preschool outcomes data are collected through the Assessment Fact template. Child Outcomes Summary Form (COSF) is a test group for preschool students with disabilities.
- Report on preschool children who received an initial evaluation on or after March 1, 2006, received at least 6 months of preschool special education service, and left preschool special education between July 1, 2008 and June 30, 2009.
- Child Outcomes Summary Form is a Nationally standardized rating scale-. Children are evaluated at entry into preschool and at exit from preschool. Scale from 1-7 measures how close children are to the functional level of typically developing children in three early childhood outcome areas. This indicator is about the amount of progress children make between entry into and exit from preschool special education.
- Report on all children who meet the above criteria, even if only partial information is available on some children (e.g., entry level assessment results only or exit level assessment results only). The students with partial data will appear on the list of excluded students, however, the size of this population will provide useful information to the Department.

Assessment Fact Template

Test Group: "COSF" for Child Outcomes Summary Form for Preschool Students with Disabilities

Name	Description	Subject Area	Code	Туре
Entry Level Positive Social Emotional Skills	COSF: Entry Level Social Emotional	Social Emotional	00931	Numeric scale (1-7)
Entry Level Acquisition of Knowledge and Skills	COSF: Entry Level Knowledge and Skills	Knowledge and Skills	00932	Numeric scale (1-7)
Entry Level Use of Appropriate Behaviors to Meet Their Needs	COSF: Entry Behaviors	Behaviors	00933	Numeric scale (1-7)
Exit Level Positive Social Emotional Skills	COSF: Exit Level Social Emotional	Social Emotional	00941	Numeric scale (1-7)
Exit Level Acquisition of Knowledge and Skills	COSF: Exit Level Knowledge and Skills	Knowledge and Skills	00942	Numeric scale (1-7)
Exit Level Use of Appropriate Behaviors to Meet Their Needs	COSF: Exit Behaviors	Behaviors	00943	Numeric scale (1-7)
Progress in Positive Social Emotional Skills	COSF: Progress Social Emotional	Social Emotional	00951	Alpha (Y or N)
Progress in Acquisition of Knowledge and Skills	COSF: Progress Knowledge and Skills	Knowledge and Skills	00952	Alpha (Y or N)
Progress in Use of Appropriate Behaviors to Meet Their Needs	COSF: Progress Behaviors	Behaviors	00953	Alpha (Y or N)

Verification Report 15: Preschool Outcomes Report for 2008-09

Table 1: Positive Social Emotional Skills (Tables 2-3 for Acquisition of Knowledge and Skills and Use of Appropriate Behaviors to Meet Their Needs)

		What was the Child's Functional Rating on Child Outcomes Summary Form at Exit from Preschool Special Education?								
	Performance on Rating Scale	1	2	3	4	5	6	7		
€	1	A (no)	С	С	С	С	D	D		
hat '		B (yes)								
was Ou	2	A (no)	В	С	С	С	D	D		
What was the Child's Functional Rating on Ch Outcomes Summary Form at Entry Into Preschool Special Education?		B (yes)								
	3	A (no)	A (no)	В	C	C	D	D		
ild's Sur hoo		B (yes)	B (yes)							
Funna mma I Sp	4	A (no)	A (no)	A (no)	В	C	D	D		
ncti ary I ecia		B (yes)	B (yes)	B (yes)						
ona Forr al Ec	5	A (no)	A (no)	A (no)	A (no)	В	D	D		
l Ra n at duca		B (yes)	B (yes)	B (yes)	B (yes)					
Functional Rating on mary Form at Entry I Special Education?	6	A (no)	A (no)	A (no)	A (no)	A (no)	Е	Е		
hry I		B (yes)	B (yes)	B (yes)	B (yes)	B (yes)				
Child	7	A (no)	A (no)	A (no)	A (no)	A (no)	Е	E 58		
٥		B (yes)	B (yes)	B (yes)	B (yes)	B (yes)				

Verification Report 15: Preschool Outcomes Report for 2008-09

Table 4: Number of Preschool Children by the Amount of Progress in Each Preschool Outcome Area

Decade al	Progress Reporting Category					
Preschool Outcome Area	A	В	С	D	Е	F
	The number of children who did not improve functioning.	The number of children who improved functioning but not sufficient to move nearer to functioning comparable to sameaged peers.	The number of children who improved functioning to a level nearer to same-aged peers but did not reach it.	The number of children who improved functioning to reach a level comparable to sameaged peers.	The number of children who maintained functioning at a level comparable to sameaged peers.	Total Number of Preschool Children
1. Positive social emotional skills						
2. Acquisition of knowledge and skills						
3. Use of appropriate behaviors to meet their needs						59

Criteria for Students to be Included in the VR15 Report

- Enrollment record for preschool children with disabilities between July 1, 2008 and June 30, 2009; and
- Reason for beginning enrollment codes 0011 or 5905; and
- Building of Enrollment code is a valid code in SEDREF; and
- Assessment Scores on the following Assessment Measure Standard Descriptions:
 - COSF: Entry Level Social Emotional; and
 - COSF: Exit Level Social Emotional; and
 - COSF: Progress Social Emotional*; and
 - COSF: Entry Level Knowledge and Skills; and
 - COSF: Exit Level Knowledge and Skills; and
 - COSF: Progress Knowledge and Skills*; and
 - COSF: Entry Level Behaviors; and
 - COSF: Exit Level Behaviors; and
 - COSF: Progress Behaviors*.

*COSF Progress in any subject area is a factor only if Assessment Score at entry and exit is 1 or if Assessment Score at Exit is lower than at Entry (for Assessment Scores less than 6 at exit).

Reasons for Students to be Excluded from the VR15 Report

(Preschool Outcomes Report for 2008-09)

- Missing COSF Progress record in any subject area (required if assessment score at entry and exit is 1 or if score at exit is lower than at entry for assessment scores less than 6 at exit.
- Missing COSF Entry Level subject area record. COSF Exit Level subject area record exists.
- Missing COSF Exit Level subject area record. COSF Entry Level subject area record exists.

School districts must determine if students are legitimately excluded or if they are excluded because of incorrect or incomplete data.

Part 3: End of the Year Data – Special Education Events (VR11, VR12, VR14 Reports)

- Only public school districts report these data
- Data displayed in the VR11 and VR12 reports are compliance data
- Status of students is reported as of August 31, 2009
- Referral of preschool children for special education eligibility determination (VR11):
 - Reported by districts assigned or re-assigned Indicator 11 for 2008-09.
 - Report on all preschool children for whom consent to evaluate is received between July 1 and June 30 (include children who are referred from Early Intervention).
- Referral of School age students for special education eligibility determination (VR11):
 - Reported by districts assigned or re-assigned Indicator 11 for 2008-09.
 - Report on all school age students for whom parent consent to evaluate is received between July 1 and June 30 (include parentally placed students in nonpublic schools).

Part 3: End of the Year Data – Special Education Events (VR11, VR12, VR14 Reports) (Continued)

- Transition of children from IDEA, Part C (Early Intervention) to IDEA,
 Part B (preschool special education) (VR12):
 - Reported by districts assigned or re-assigned Indicator 12 for 2008-09.
 - Report on all children referred from Part C (EI), prior to age 3, between July 1 and June 30.
- Evaluation of parentally placed students in nonpublic schools for determination of eligibility and provision of special education services (VR14):
 - Reported by all school districts.
 - Report on parentally placed students in nonpublic schools for whom a written referral was received between July 1 and June 30.

VR-11: Indicator 11 - Timely Evaluation of Preschool and School Age Students

		Preschool Children	School Age Students
1.	Number of students for whom parental consent to evaluate was received (July 1, 2008 to June 30, 2009).	11	6
2.	Number of students whose evaluations were completed within State established timeline.	2	2
3.	Number of children whose evaluations were not completed within State established time lines, but for reasons that are considered to be in compliance with State requirements.	3	0
4.	Number of children whose evaluations were not completed within State established time lines for reasons that are considered to be NOT in compliance with State requirements.	6	4
5.	Compliance Rate [Line 2 divided by (Line 1 minus Line 3)*100]	25.0 %	33.3 %

Reasons provided by the school district:

Reasons in Compliance with State Requirements	Number of Preschool Children	Number of School-Age Students
Of the children in Line 1 above, report the number who moved to another school district before the evaluation was completed.	1	
Of the children in Line 1 above, report the number whose parents refused or repeatedly did not make the child available for the evaluation.	2	
Reasons NOT in Compliance with State Requirements		
An approved evaluator was not available to provide a timely evaluation	2	2
Evaluator delays in completing the evaluation	2	2 64
Delays in scheduling CPSE meetings	2	04

VR-12: Indicator 12 - Transition of Children From Early Intervention to Preschool

		Number of Children
1.	Number of children who were served in Part C and referred to Part B for eligibility determination.	8
2.	Number of those referred determined to be NOT eligible and whose eligibilities were determined prior to their third birthday.	0
3.	Number of those found eligible who had an IEP developed and implemented by their third birthday.	2
4.	Number of children for whom delays in determination of eligibility or delays in implementing the IEP were caused by reasons that are in "in compliance" with State requirements.	6
5.	Number of children for whom delays in determination of eligibility or delays in implementing the IEP were for reasons that are NOT in compliance with State requirements.	0
6.	Compliance Rate [Line 3 divided by (Line 1 minus Line 2 minus Line 4) *100]	100.0 %

Reasons provided by the school district:

Reasons in Compliance with State Requirements	Number of Children
Of the children reported in Line 1, report the number whose parents chose to continue their children in Early Intervention Program and transition to preschool special education after the child became three years of age.	4
Of the children in Line 1, report the number who started receiving services on the recommended program's beginning date, even though it was after the child's third birthday.	2
Reasons NOT in Compliance with State Requirements	65

VR-14 Parentally Placed Students with Disabilities in Nonpublic Schools Report

Evaluation of School-Age Students with Disabilities to Determine Eligibility for Special Education Services for Students who are Parentally Placed in Nonpublic Schools Located in the School District (2008-09 School Year)

		A
Line Number	Program/Services	
		Number of Students
01	Number of school age parentally placed students in nonpublic elementary and secondary schools located in the district referred to the CSE for determination of eligibility for special education during the 2008-09 school year.	
02	Of the students in Line 01, the number for whom parents provided consent to evaluate.	
03	Of the students reported in Line 02, the number of students who were determined to be eligible for special education services.	
04	Of the students reported in Line 03, the number of students whose IEP was implemented.	

Seven Data Elements

1. Event Type Code (Appendix 16 of SIRS Manual): Report at End Of Year Each event that occurs in the following four chains of events has a code as follows:

1. Referral of preschool student for special education eligibility determination				
CPSE01	Initial referral to CPSE			
CPSE02	Parental consent to evaluate			
CPSE03	CPSE meeting at which evaluation results are discussed (all evaluations are completed)			
2. Referral of So	2. Referral of School age student for special education eligibility determination			
CSE01	Initial referral to CSE			
CSE02	Parental consent to evaluate			
CSE03	CSE meeting at which evaluation results are discussed (all evaluations are completed)			
3. Transition of	children from IDEA, Part C (Early Intervention) to IDEA, Part B (preschool)			
EI01	Initial referral to CPSE			
EI02	Parental consent to evaluate			
EI03	CPSE meeting to determine eligibility (all evaluations are completed)			
EI04	Full IEP implementation			
4. Evaluation of parentally placed students for determination of eligibility and provision of special education services				
CSENP01	Initial referral to CSE			
CSENP02	Parental consent to evaluate			
CSENP03	CSE meeting to discuss evaluation results (all evaluations are completed) 67			
CSENP04	Full Implementation of IEP or IESP or SP			

2. Event Date: Report at End Of Year Report date of each event type code

3. Initial Event Type Code: Report at End Of Year

Provide the event type code for the first event in the chain of events being reported for the student. The initial event type codes are all codes for initial referral to the CPSE or CSE (El01 or CPSE01 or CSE01 or CSENP01). The initial event type code is not required when there is only one event type code being submitted for a student. The initial event type code is to be submitted with all records after the initial referral event type code record is submitted.

- **4. Initial Event Date**: Report at End Of Year Provide the date associated with the Initial Event Type Code.
- **5. Event Outcome Code**: Report at End Of Year Indicate "Y" if student was determined eligible, "N" if student was determined not eligible for special education or "U" if student's eligibility was undetermined or if the committee did not meet by August 31, 2009. This information is to be provided with the initial referral event type record.

- **6. Number of Days:** Report at End Of Year. Report with the initial referral event type record for the following three chains:
- Referral of preschool student for special education eligibility determination:

 Number of **school days** between CPSE02 (consent) and CPSE03 (CPSE meeting). (count the date on which consent to evaluate is received as day 1)

 If no CPSE03, report number of school days between CPSE02 and August 31, 2009.
- Referral of school age student for special education eligibility determination:

 Number of **calendar days** between CSE02 (consent) and CSE03 (CSE meeting). (count the date on which consent to evaluate is received as day 1)

 If no CSE03, report number of calendar days between CSE02 and August 31, 2009.
- Transition of children from IDEA, Part C (Early Intervention) to IDEA, Part B (preschool):
 - **NOT eligible-** number of **calendar days** El03 (meeting) is after child's third birthday. (If no El03, report number of calendar days August 31, 2009 is after child's third birthday.) **Undetermined ("U")** number of **calendar days** that August 31, 2009 is after child's third birthday.
 - **IS eligible** number of **calendar days** that EI04 (IEP implemented) is past child's third birthday. Report "0" if EI04 is not past 3rd birthday. If there is no EI04 and the <u>Event Outcome Code</u> is "Yes", report the number of **calendar days** that August 31, 2009 is past child's third birthday.

- 7. Noncompliance Reason (Reason Code): Report at End Of Year. Report with the initial referral event type record for the following three chains:
- Referral of preschool student for special education eligibility determination If Number of Days is **more than 30 school days**;
- Referral of School age student for special education eligibility determination If Number of Days is **more than 60 calendar days**;
- Transition of children from IDEA, Part C (Early Intervention) to IDEA, Part B (preschool)
 - IS Eligible, NOT Eligible or U -- If Number of Days is 1 or more calendar days past the child's third birthday.

Noncompliance Reason (Reason Code)- Appendix 17 of SIRS Manual: Continued

Reasons for delays in evaluation of **preschool students** "C" indicates the reason is in compliance with State requirements, "NC" indicates the reason is **not** in compliance with State requirements.

CPSER01	Parents withdrew referral or consent to evaluate (C)	
CPSER02	Student moved out of the district (C)	
CPSER03	Student died (C)	
CPSER04	An approved evaluator was not available to provide a timely evaluation (NC)	
CPSER05	Delays in making contact with parents to schedule the evaluation (There is documentation of repeated attempts to make contact (C)	
CPSER06	Parents cancelled the scheduled evaluation and/or selected another approved evaluator (C)	
CPSER07	Parents refused or repeatedly did not make the child available for the evaluation (C)	
CPSER08	Evaluator delays in completing the evaluation (NC)	
CPSER09	Student transferred to this school district after the evaluation period began and the parent and school district agreed in writing to an extended time period. (C)	
CPSER10	Delays in scheduling CPSE meetings (NC)	1

Noncompliance Reason (Reason Code): Appendix 17 of SIRS Manual -Continued

Reasons for delays in evaluation of **school-age students** "C" indicates reason is in compliance with State requirements. "NC" indicates reason is **not** in compliance with State requirements.

CSER01	Parents withdrew referral or consent to evaluate (C)
CSER02	Student moved out of the district (C)
CSER03	Student died (C)
CSER04	Evaluator was not available to provide a timely evaluation (NC)
CSER05	Delays in making contact with parents to schedule the evaluation (There is documentation of repeated attempts to make contact (C)
CSER06	Parents refused or repeatedly did not make the child available for the evaluation (C)
CSER07	Evaluator delays in completing the evaluation (NC)
CSER08	Student transferred to this school district after the evaluation period began and the parent and school district agreed in writing to an extended time period. (C)
CSER09	Delays in scheduling CSE meetings (NC)
CSER10	The evaluation was completed and a CSE meeting to discuss evaluation results was scheduled to occur within 60 calendar days from date of written parent consent to evaluate the student, but postponed due to documented request by the parents or emergency school closing (C)

Special Education Events Template

Noncompliance Reason (Reason Code): Appendix 17 of SIRS Manual -Continued

Reasons for delays in determining eligibility for preschool special education of children Transitioning from IDEA, Part C (Early Intervention) to IDEA, Part B (preschool).

EIR01	Parents withdrew referral or consent to evaluate (C)
EIR02	Student moved out of the district (C)
EIR03	Student died (C)
EIR04	Parent provided consent to evaluate less than 30 school days prior to child's third birthday (C)
EIR05	Evaluator was not available to provide a timely evaluation (NC)
EIR06	Delays in making contact with parents to schedule the evaluation (There is documentation of repeated attempts to make contact (C)
EIR07	Parents cancelled the scheduled evaluation and/or selected another approved evaluator (C)
EIR08	Parents refused or repeatedly did not make the child available for the evaluation (C)
EIR09	Additional evaluations were requested (NC)
EIR10	Evaluator delays in completing the evaluation (NC)

Special Education Events Template

Noncompliance Reason (Reason Code): Appendix 17 of SIRS Manual -Continued

Reasons for delays in determining eligibility for preschool special education of children Transitioning from IDEA, Part C (Early Intervention) to IDEA, Part B (preschool).

EIR11	Student transferred to this school district after the evaluation period began and the parent and school district agreed in writing to an extended time period (C)
EIR12	Delays in scheduling CPSE meetings (NC)
EIR13	Parents chose to continue their student in Early Intervention Program (EIP) and transition to preschool special education after the child became three years of age (C)
EIR14	Parents did not provide consent for services (C)
EIR15	The recommended Part B program and/or services were not available when the child turned three years of age (NC)
EIR16	The Board of Education of school district arranged for the full implementation of the child's IEP, within 30 school days of the CPSE recommendation, however, the program's starting date and/or days of operation were after the child's 3rd birthday. (C)
EIR17	The date of referral from Early Intervention was less than 90 days before the child's third birthday. (C)

Criteria for Students to be Included in the VR11 Report

- Enrollment record between July 1, 2008 and June 30, 2009 with reason for beginning enrollment code 4034 or 5905 or 0011 or 5544 or 5654 or 7000 or 7011; and
- Building of Enrollment code is a valid code in SEDREF; and
- Any of the following special education event records are submitted:
 Chain 1:

CPSE01- receipt of initial referral by the CPSE for children age 2-4 (age as of October 1, 2008)

CPSE02- receipt of written parent consent to evaluate the child

CPSE03- CPSE meeting to discuss evaluation results

Chain 2:

CSE01- receipt of initial referral by the CSE for students age 4-21 (age as of October 1, 2008)

CSE02- receipt of written parent consent to evaluate the student

CSE03- CSE meeting to discuss evaluation results

Reasons why Students are on the Excluded List for the VR11 Report

- Event type CPSE01 exists and Event Type CPSE02 does not exist.
- Event type CPSE01 exists and Number of Days is greater than 30 and Reason Code is missing.
- CPSE01 and CPSE02 exists and Number of Days is missing.
- CPSE02 exists and Event Type CPSE01 does not exist.
- Event Type CPSE03 exists and Event Type CPSE02 does not exist.
- Event type CSE01 exists and Event Type CSE02 does not exist.
- Event type CSE01 exists and Number of Days is greater than 60 and Reason Code is missing.
- CSE01 and CSE02exists and Number of Days is missing.
- CSE02 exists and Event Type CSE01 does not exist.
- Event Type CSE03 exists and Event Type CSE02 does not exist.

School districts must determine if students are legitimately excluded or if they are excluded because of incorrect or incomplete data.

Criteria for Students to be Included in the VR12 Report

 Enrollment record between July 1, 2008 and June 30, 2009 with reason for beginning enrollment code 4034; and

- Building of Enrollment code is a valid code in SEDREF; and
- Any of the following Special Education Event records are submitted:
 - EI01 receipt of initial referral from Part C to evaluate the child for preschool special education eligibility (between 07/1/08 and 6/30/09)
 - EI02 receipt of written parent consent to evaluate the child (all events after 08/31/09 are ignored)
 - EI03 CPSE meeting to determine eligibility (all events after 08/31/09 are ignored)
 - EI04 full IEP implementation (all events after 08/31/09 are ignored)

Reasons why Students are on the Excluded List for the VR12 Report

- Event type El01 exists and Event Outcome is N and Number of Days is greater than 0 and Reason Code is missing.
- Event type EI01 exists and Event Outcome is U and Number of Days is greater than 0 and Reason Code is missing.
- Event type El01 exists and Event Outcome is Y and Number of Days is greater than 0 and Reason Code is missing.
- Number of Days is missing.
- EI02 exists and Event Type EI01 does not exist.
- EI03 exists and Event Type EI02 does not exist.
- EI04 exists and Event Type EI03 does not exist.
- Event Outcome is N or U and El04 exists.
- Event Outcome is Y and Event Type El03 does not exist.

School districts must determine if students are legitimately excluded or if they are excluded because of incorrect or incomplete data.

Criteria for Students to be Included in the VR14 Report

- Enrollment record between July 1, 2008 and June 30, 2009 with reason for beginning enrollment code 5905; and
- Building of Enrollment code is a valid code in SEDREF; and
- Any of the following special education event records are submitted:
 - CSENP01- receipt of initial referral of a parentally placed school-age student in a nonpublic school between July 1, 2008 and June 30, 2009
- CSENP02 receipt of written parent consent to evaluate the student
 CSENP03 CSE meeting to discuss evaluation results
 CSENP04 IEP or IESP or SP implementation

Reasons why Students are on the Excluded List for the VR14 Report

- CSENP02 exists and Event Type CSENP01 does not exist.
- CSENP03 exists and Event Type CSENP02 does not exist.
- CSENP04 exists and Event Type CSENP03 does not exist.

School districts must determine if students are legitimately excluded or if they are excluded because of incorrect or incomplete data.

Common Issues or Problems

One or more students missing from Statewide VR reports

- Incorrect Data (e.g., incorrect date of birth, incorrect type of enrollment)
- Conflicting Dates (e.g., enrollment dates after program service dates or vice versa)

Solution: develop systems and processes to maintain accurate data **Start sooner**: keep data updated

Missing Data Elements (e.g., NYS Unique Student ID missing)

Solution: Develop systems and processes to maintain complete data

- Check that data elements are in L1
- Are ALL the data templates complete?
- Refer to the criteria for students to be included found above each VR Report
- Data may pass from L0 to L1 but NOT to L2

Solution: First check with the RIC

- Were all the required data templates migrated to L2 in the last migration?
- Contact SEDCAR and we will assist with trouble shooting

Common Issues or Problems- Continued

- Student data appearing in List of Excluded Students
 - Review description of criteria to be included above the VR report.
 - Review the reason provided in the excluded students list

- Data Disappeared from State PD Data System
 - Revised data over rode pervious data
 Solution: All data needs to be resubmitted

2008-09 Final Special Education Data Collection Due Dates

Due Dates for Date submitted through the PD Data System:

- PD-6: Due on February 2, 2009
- PD-8: Due on August 7, 2009

Due Dates for Other forms:

- SEDCAR-1: Due from approved special education programs to school districts by March 3, 2009
- SEDCAR-2: Due from Article 81 schools to designated LEA and to the State by March 3, 2009

Due Dates for Self-Review Monitoring Protocols:

- Secondary Transition- Review of IEPs (by school districts assigned to submit or re-submit data on State Performance Plan Indicator 13: Due on August 31, 2009.
- School districts identified for the following SPP Indicators complete the corresponding Self-Review Monitoring Protocol by the due date identified in the notification:
 - 4 (high suspension rate and disproportionality in suspensions)
 - 9 (disproportionality in special education)
 - 10 (disproportionality in specific disability or particular placement)

2008-09 Final Special Education Data Collection Due Dates - Continued

Special Education October 1, 2008 Snapshot:

- Verification and reasonability check period: October 22, 2008 to December 24, 2008
- Certification is required by January 6, 2009.
- Signature of superintendent is required on CAF.

Reasons for ending disability, enrollment, type of credential and postgraduate plans:

- Verification and reasonability check period: June 1, 2009 to August 5, 2009
- Certification is required by August 5, 2009.
- (The above dates will be modified only if EMSC dates for the same data are modified.)

End of Year Data on Preschool Services, Preschool Outcomes and Special Education Events*:

- Verification and reasonability check period: June 1, 2009 to November 4, 2009
- Certification is required by November 4, 2009.

*All enrollment, demographic and disability program services records needed to submit data on preschool services, preschool outcomes and Special Education Events must be submitted by JULY 31, 2009